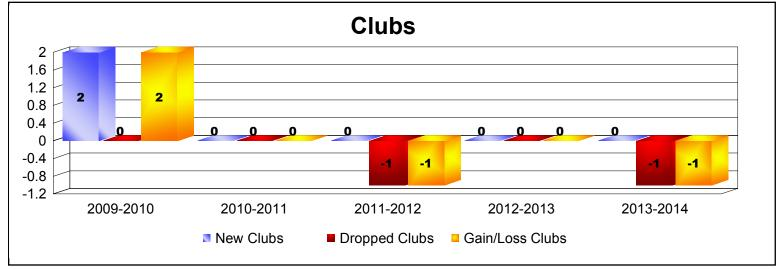
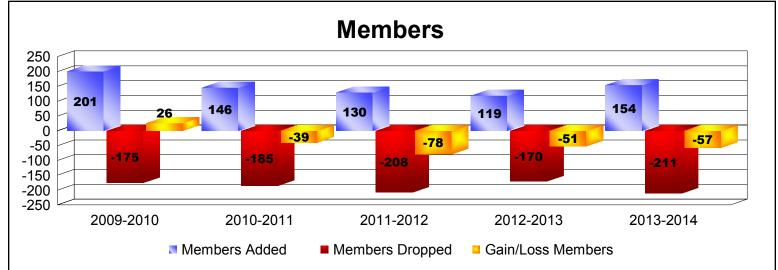
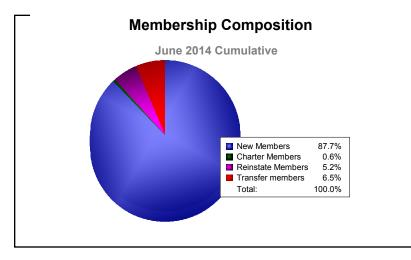
District 14 G

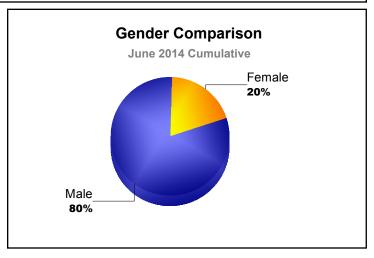
As of June 2014 Cumulative

Year	New Clubs	Dropped Clubs	Gain/ Loss Clubs	New Members	Charter Members	Reinstate Members	Transfer Members	Total Member Added	Total Members Dropped	Gain/ Loss Members
2009-2010	2	0	2	120	73	4	4	201	-175	26
2010-2011	0	0	0	135	0	6	5	146	-185	-39
2011-2012	0	-1	-1	119	0	7	4	130	-208	-78
2012-2013	0	0	0	102	0	12	5	119	-170	-51
2013-2014	0	-1	-1	135	1	8	10	154	-211	-57
Average	0	0	0	122	15	7	6	150	-190	-40









MBR0065 Page 1 of 1 9/2/2014 12:28:35PM